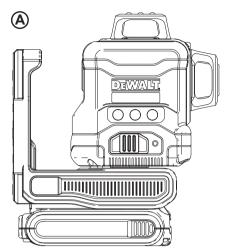
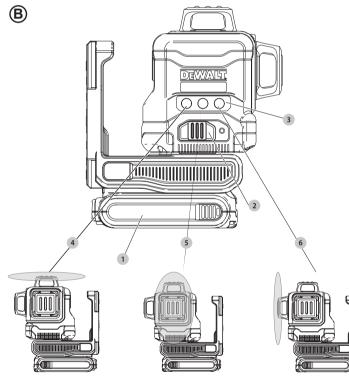
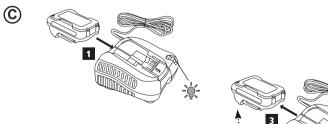
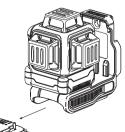


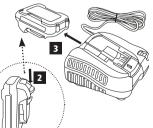
DCLE34031 Cross Line Laser

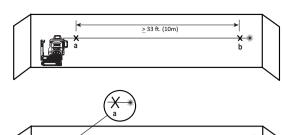


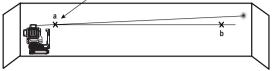


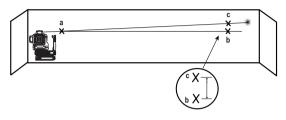











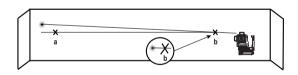


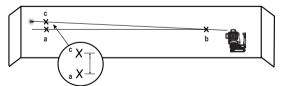
Distance Between (a) and (b)	Allowable Distance Between (b) and (c)		
30'	1/4"		
40'	5/16"		
50'	13/32"		
Distance Between Walls	Allowable Distance Between (b) and (c)		
Distance Between Walls 9.0 m			
	(b) and (c)		

E

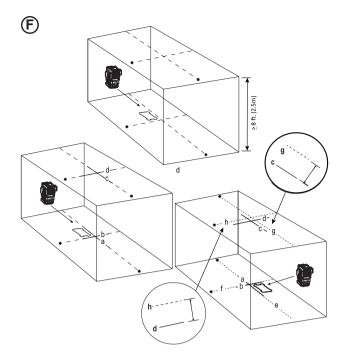
D

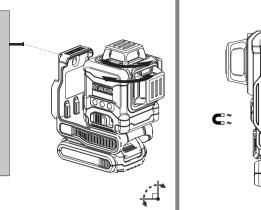




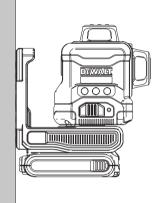


Distance Between (a) and (b)	Allowable Distance Between (a) and (c)		
30'	1/4"		
40'	5/16"		
50'	13/32"		
Distance Between (a) and (b)	Allowable Distance Between (a) and (c)		
Distance Between (a) and (b) 9.0 m			
	(a) and (c)		







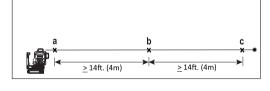


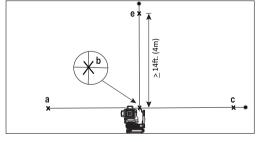
© 2021 DEWALT Industrial Tool Co. 701 East Joppa Road Towson, Maryland 21286 www.DEWALT.com

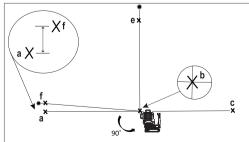
7/21 NA022833

Ceiling Height	Allowable Distance Between Marks		
8'	1/16"		
10'	3/32"		
14'	1/8"		
18'	5/32'		
30'	1/4'		
Ceiling Height	Allowable Distance Between Marks		
	1.7 mm		
2.5 m	1.7 mm		
2.5 m 3.0 m	1.7 mm 2.1 mm		
3.0 m	2.1 mm		

G







Distance from (a) to (b)	Allowable Distance Between (a) and (f)		Distance from (a) to (b)	Allowable Distance Between (a) and (f)
14'	5/32"	1 [4.0 m	3.5 mm
17'	3/16"	1 [5.0 m	4.4 mm
20'	7/32"		6.0 m	5.3 mm
23'	1/4"		7.0 m	6.2 mm